



Fourth quarter 2013

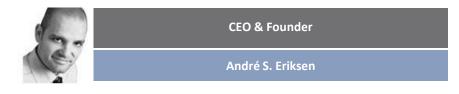
25 February, San Jose, California, USA



Web Presentation



Presentation by:





Investor.relations@asetek.com



Highlights



Key figures						
USD (000's)	Q4 2013	Q4 2012				
Revenue	6 112	4 214				
Revenue, desktop	5 509	4 214				
Revenue, datacenter	603	-				
Gross profit	2 425	1 419				
Gross margin %	39.7%	33.7%				
EBITDA	(1 800)	(1 912)				
Operating profit (loss)	(2 353)	(2 467)				
Net income (loss)	(1 933)	(4 479)				
Purchases of property and						
equipment	482	11				
Units shipped (1 000)	116	99				

Fourth quarter highlights

- Revenues \$6.1 million
 - Increase of 45% over Q4 2012
 - Gross margin 40%
- Operating loss \$2.4 million
 - Including \$0.5 million non cash equity based compensation
 - Reflecting continued investments in the data center segment
- Shipped 116,000 liquid cooling units



Agenda



I. Operational review

- II. Financial review
- III. Summary and outlook
- IV. Q&A Session

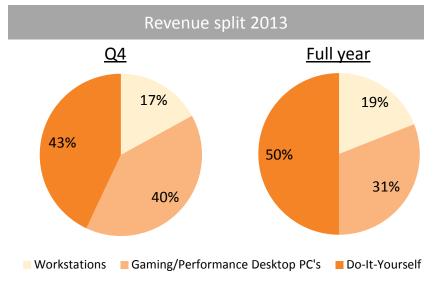


Desktop



Operational highlights

- Desktop revenues up 30% from Q4 12
- Strong quarter for the Gaming/Performance Desktop PC business
 - Growth mainly driven by deferred order received in Q3
- Growth in the DIY market driven by strong demand for liquid coolers released in 2H 2013
- Continuous growth in the Workstation market





Datacenter

Done

Operational highlights

- Secured second commercial order of RackCDUTM
 - 5 racks with 385 compute nodes to be installed at Japanese university by CRAY Inc.
- Validation of claim for 50% and higher cooling costs reduction with RackCDU[™] D2C[™] products by Lawrence Berkeley National Labs (LBNL)
- Shipping with HP 3PO program expected to start 1H 2014
- Johnson Controls certified to provide sales, integration and installation services on RackCDU for U.S. government agencies
- RackCDU[™] In-Server Air Conditioning (ISAC[™]) patent granted in the U.S.





Agenda



- I. Operational review
- II. Financial review
- III. Summary and outlook
- IV. Q&A Session



Income Statement

USD (000's)	FY 2013	FY 2012
Revenue	20 729	18 681
Gross Profit	8 049	6 788
Gross margin	39%	36%
Total operating expenses	15 808	11 660
Operating Income	(7 759)	(4 872)
Financial Income (expense)	1 035	(3 686)
Income for the period	(6 724)	(8 558)
Foreign currency translation adjustments & tax	495	67
Total comprehensive income	(6 229)	(8 491)

Revenues and gross margin 5D (000's) 4,925 4,357 6,112 4,357

 4,925
 5,335

 4,214
 4,357

 34%
 38%
 37%
 40%

 Q4 12
 Q1 13
 Q2 13
 Q3 13
 Q4 13

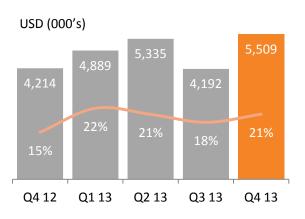
- Revenues for 2013 up 11% from last year
- Strong gross margins at 39% up 3 points from last year
- Operating expenses up \$4 million from last year. Largely due to litigation and increased investments in the data center business



Income Statement – segment breakdown

	FY 20)13	FY 20	12
USD (000's)	Desktop	Datacenter	Desktop	Datacenter
Revenue	19 925	804	18 681	-
Cost of sales	11 781	639	11 748	-
Gross Profit	8 144	165	6 933	-
Gross Margin	40.9%	20.5%	37.1%	N/A
Other operating expenses	4 636	8 405	4 146	4 663
Capitalized expenses	- 580	-1 548	- 937	-
EBITDA	4 088	(6 692)	3 724	(4 663)
EBITDA margin	20.5%	-832.3%	19.9%	N/A
Depreciations	1 559	471	2 016	-
EBIT, by segment	2 529	(7 163)	1 708	(4 663)
EBIT Margin	12.7%	-890.9%	9.1%	N/A
Headquarters costs	3 12	24	1 91	.7
EBIT, total	(7 75	59)	(4 87	2)

Desktop revenue and EBITDA margin



 EBITDA development

 USD (000's)

 627
 1,100
 1,097
 756
 1,135

 (1,651)
 (1,343)
 (2,004)
 (1,341)
 (2,004)

 Q4 12
 Q1 13
 Q2 13
 Q3 13
 Q4 13

 Desktop
 Datacenter



Cash Flow Statement

USD (000's)	Q4 2013	Q4 2012	FY 2013	FY 2012
Income (loss) for the period	(1 933)	(4 479)	(6 281)	(8 558)
Depreciation, amortization and impairment	615	513	2 092	2 126
Finance cost (income) and taxes	(198)	2 006	(1 256)	3 684
Share based compensation	486	35	593	140
Changes in current assets other than cash	(1 784)	(541)	(1 109)	(2 070)
Changes in payables and accrued liabilities	1 421	315	1 406	1 045
Net cash used in operating activities	(1 393)	(2 151)	(4 555)	(3 633)
Additions to intangible assets	(387)	(227)	(2 128)	(1 165)
Purchase of property and equipment & other assets	(473)	(10)	(945)	(88)
Net cash used in investing activities	(860)	(237)	(3 073)	(1 253)
Proceeds from debt issuance, other LT liabilities	-	3,000	234	3 306
Cash flows on credit lines/debt/lease	170	(603)	(4 067)	(357)
Proceeds from issuance of capital / conv debt	-	-	21,694	369
Net cash provided by financing activities	170	2 397	17 861	3 318
Effect of exchange rate changes on cash	465	88	182	148
Net changes in cash and cash equivalents	(1 618)	97	10 415	(1 420)
Cash and cash equivalents at beginning of period	13 281	1 151	1 248	2 668
Cash and cash equivalents at end of period	11 663	1 248	11 663	1 248



Balance sheet



USD (000's)	Q4 2013	Q4 2012	Balance sheet composition – Q4
Intangible Assets - Development Projects & Other Assets	2 153	1 448	
Plant, Property and Equipment	1 096	440	25,000
Total non-current assets	3 249	1 888	
Inventories	1 074	1 055	20,000 Non- current
Receivables	4 997	3 971	assets
Cash and equivalents	11 663	1 248	Equity
 Total current assets	17 734	6 274	15,000 — Current —
Total assets	20 983	8 162	assets
Total equity	14 808	(40 642)	10,000 —
Total non-current liabilities	475	7 451	Non-
Preferred convertible shares	-	37 122	curren liabiliti
Accrued liabilities	2 217	2 241	5,000
Trade payables	3 483	1 990	Currer
– Total current liabilities	5 700	41 353	Cash liabiliti
Total liabilities	6 175	48 804	0 — Assets Equity a
Total equity and liabilities	20 983	8 162	Liabiliti







- I. Operational review
- II. Financial review
- III. Summary and outlook
- IV. Q&A Session



Summary and outlook



Desktop

- Continued growth in all three markets
 - Deferred shipment of large order from Q3 affected Q4 positively
- Total 2013 revenue came in at \$20.7 million (11% growth) slightly above projected and communicated levels.
- Q1 14 revenue expected to decrease from record level in Q4 13
 - Gross margins expected to be in line with Q4

Datacenter

- Increased investments in Q4
- Recognition of commercial revenue, as expected
- Validation of cooling costs reduction claim by Cisco and Intel supported study from Lawrence Berkeley National Labs
- Received order for RackCDU products for pilot test in quantitative investing and trading industry leader
- Expecting additional purchase orders from major Federal Laboratories and Academic High Performance Computing Centers in the first quarter of 2014
- Expecting to enter into paid R&D project with Tier 1 OEM
- Anticipating further OEM adoption in 2014



Done Month

Q&A

Investor.relations@asetek.com





Appendix



Income statement

Figures in USD (000's)	Q4 201		Q4 2012		2013	2012
		Unaudited		Unaudited	Unaudited	
Revenue	\$	6,112	\$	4,214	\$ 20,729 \$	18,681
Cost of sales		3,687		2,795	12,680	11,893
Gross profit		2,425		1,419	8,049	6,788
Research and development		1,341		1,104	4,492	3,717
Selling, general and administrative		3,393		2,687	11,236	7,878
Foreign exchange loss (gain)		44		, 95	80	, 65
Total operating expenses		4,778		3,886	15,808	11,660
Operating income		(2,353)		(2,467)	(7,759)	(4,872)
Finance income		-		-	1,865	-
Finance costs		(23)		(2,017)	(830)	(3,693)
Total financial income (expenses)		(23)		(2,017)	1,035	(3,693)
Income before tax		(2,376)		(4,484)	(6,724)	(8,565)
Income tax benefit		443		5	443	7
Income for the period		(1,933)		(4,479)	(6,281)	(8,558)
Other comprehensive income items that may be re	classif	fied				
to profit or loss in subsequent periods:						
Foreign currency translation adjustments		29		53	52	67
Total comprehensive income	\$	(1,904)	\$	(4,426)	\$ (6,229) \$	(8,491)
Income per share (in USD):						
Basic	\$	(0.14)	\$	(0.33)	\$ (0.46) \$	(0.62)
Diluted	\$	(0.14)	\$	(0.33)	\$ (0.46) \$	(0.62)



Balance Sheet



Figures in USD (000's)	31	Dec 2013	30	Sep 2013	30	Jun 2013	31	Mar 2013	31	Dec 2012
ASSETS	U	naudited	U	naudited	U	naudited	U	naudited		
Non-current assets										
Intangible assets	\$	1,823	\$	1,638	\$	1,454	\$	1,428	\$	1,448
Property and equipment		1,096		690		489		367		440
Other assets		330		323		-		-		-
Total non-current assets		3,249		2,651		1,943		1,795		1 <i>,</i> 888
Current assets										
Inventory		1,074		963		938		1,019		1,055
Trade receivables and other		4,997		3,455		3,616		4,203		3,971
Cash and cash equivalents		11,663		13,281		15,073		19,929		1,248
Total current assets		17,734		17,699		19,627		25,151		6,274
Total assets	\$	20,983	\$	20,350	\$	21,570	\$	26,946	\$	8,162
EQUITY AND LIABILITIES										
Equity										
Share capital	\$	264	\$	239	\$	239	\$	239	\$	2
Share premium		64,357		64,644		64,608		64,577		3,519
Accumulated deficit		(49,490)		(48,566)		(46,785)		(44,398)		(43,802)
Translation and other reserves		(323)		(338)		(425)		(493)		(361)
Total equity		14,808		15,979		17,637		19,925		(40,642)
Non-current liabilities										
Long-term debt		243		-		4		5		7,451
Other long-term liabilities		232		228		-		-		-
Total non-current liabilities		475		228		4		5		7,451
Current liabilities										
Redeemable preferred shares		-		-		-		-		29,510
Convertible option on preferred shares		-		-		-		-		7,612
Short-term debt		420		412		253		527		314
Accrued liabilities		802		701		446		3,113		1,393
Accrued compensation & employee benefits		995		592		540		506		534
Trade payables		3,483		2,438		2,690		2,870		1,990
Total current liabilities		5,700		4,143		3,929		7,016		41,353
Total liabilities		6,175		4,371		3,933		7,021		48,804
Total equity and liabilities	\$	20,983	\$	20,350	\$	21,570	\$	26,946	\$	8,162



Cash Flow



UnauditedCash flows from operating activitiesIncome (loss) for the period\$ (6 281) \$ (8 558)Depreciation and amortization2 0302 052Finance costs (income)(1 035)3 693Income tax expense (income)(443)(7)Impairment of intangible assets6274Cash receipt (payment) for income tax222(2)Share based payments expense593140Changes in trade receivables, inventories, other assets(1 109)(2 070)Changes in trade payables and accrued liabilities1 4061 045Net cash used in operating activities(4 555)(3 633)Cash flows from investing activities(4 555)(3 633)Addition to other assets(2 128)(1 165)Addition to other assets(2 128)(1 165)Addition to other assets(3 14)-Purchase of property and equipment(631)(88)Net cash used in investing activities3 000Long-term deposit received from sub-lessee234-Cash payments on long-term debt(3 621)-Funds drawn (paid) against line of credit57306Cash payments on insurce of share capital25 0993Cash payments on insuce of share capital25 0993Cash payments on insuce of convertible preferred shares-366Principal and interest payments on finance leases(42)(35)Net cash provided by financing activities17 8613 318<	Figures in USD (000's)	2013	2012
Income (loss) for the period\$(6 281) \$(8 558)Depreciation and amortization2 0302 052Finance costs (income)(1 035)3 693Income tax expense (income)(443)(7)Impairment of intangible assets6274Cash receipt (payment) for income tax222(2)Share based payments expense593140Changes in trade receivables, inventories, other assets(1 109)(2 070)Changes in trade payables and accrued liabilities1 4061 045Net cash used in operating activities(4 555)(3 633)Cash flows from investing activities(3 14)-Addition to other assets(3 14)-Purchase of property and equipment(631)(88)Net cash used in investing activities(3 073)(1 253)Cash flows from financing activities(3 073)(1 253)Cash flows from financing activities-3 000Long-term deposit received from sub-lessee234-Cash payments on long-term debt(3 621)-Funds drawn (paid) against line of credit57306Cash payments for interest on debt(461)(322)Proceeds from issuance of share capital25 0993Cash paid for fees related to IPO(3 405)-Proceeds from issuance of convertible preferred shares-366Principal and interest payments on finance leases(42)(35)Net cash provided by financing activities17 8613 318<		Unaudited	
Depreciation and amortization2 0302 052Finance costs (income)(1 035)3 693Income tax expense (income)(443)(7)Impairment of intangible assets6274Cash receipt (payment) for income tax222(2)Share based payments expense593140Changes in trade receivables, inventories, other assets(1 109)(2 070)Changes in trade payables and accrued liabilities1 4061 045Net cash used in operating activities(4 555)(3 633)Cash flows from investing activities(2 128)(1 165)Additions to intangible assets(2 128)(1 165)Addition to other assets(3 14)-Purchase of property and equipment(631)(88)Net cash used in investing activities(3 073)(1 253)Cash flows from financing activities3 000-Long-term deposit received from sub-lessee234-Cash payments on long-term debt(3 621)-Funds drawn (paid) against line of credit57306Cash payments for interest on debt(461)(322)Proceeds from issuance of share capital25 0993Cash paid for fees related to IPO(3 405)-Proceeds from issuance of convertible preferred shares-366Principal and interest payments on finance leases(42)(35)Net cash provided by financing activities17 8613 318Effect of exchange rate changes on cash and cash equivalents182	Cash flows from operating activities		
Finance costs (income)(1 035)3 693Income tax expense (income)(443)(7)Impairment of intangible assets6274Cash receipt (payment) for income tax222(2)Share based payments expense593140Changes in trade receivables, inventories, other assets(1 109)(2 070)Changes in trade payables and accrued liabilities1 4061 045Net cash used in operating activities(4 555)(3 633)Cash flows from investing activities(3 4555)(3 633)Addition to other assets(2 128)(1 165)Addition to other assets(3 14)-Purchase of property and equipment(631)(88)Net cash used in investing activities(3 073)(1 253)Cash flows from financing activities-3 000Long-term deposit received from sub-lessee234-Cash payments on long-term debt(3 621)-Funds drawn (paid) against line of credit57306Cash payments for interest on debt(4 611)(322)Proceeds from issuance of share capital25 0993Cash paid in frees related to IPO(3 405)-Proceeds from issuance of convertible preferred shares-366Principal and interest payments on finance leases(42)(35)Net cash provided by financing activities17 8613 318Effect of exchange rate changes on cash and cash equivalents182148Net changes in cash and cash equivalents10 4	Income (loss) for the period	\$ (6 281) \$	(8 558)
Income tax expense (income)(443)(7)Impairment of intangible assets6274Cash receipt (payment) for income tax222(2)Share based payments expense593140Changes in trade receivables, inventories, other assets(1109)(2 070)Changes in trade payables and accrued liabilities14061 045Net cash used in operating activities(4 555)(3 633)Cash flows from investing activities(2 128)(1 165)Addition to other assets(2 128)(1 165)Addition to other assets(3 14)-Purchase of property and equipment(6 31)(88)Net cash used in investing activities(3 073)(1 253)Cash flows from financing activities(3 073)(1 253)Cash flows from financing activities3 000.Long-term deposit received from sub-lessee234-Cash payments on long-term debt(3 621)-Funcks drawn (paid) against line of credit57306Cash payments for interest on debt(4 61)(322)Proceeds from issuance of convertible preferred shares-3 666Principal and interest payments on finance leases(42)(35)Net cash provided by financing activities17 8613 318Effect of exchange rate changes on cash and cash equivalents182148Net changes in cash and cash equivalents10 415(1 420)Cash and cash equivalents at beginning of period12482 668	Depreciation and amortization	2 030	2 052
Impairment of intangible assets6274Cash receipt (payment) for income tax222(2)Share based payments expense593140Changes in trade receivables, inventories, other assets(1 109)(2 070)Changes in trade payables and accrued liabilities1 4061 045Net cash used in operating activities(4 555)(3 633)Cash flows from investing activities(2 128)(1 165)Additions to intangible assets(2 128)(1 165)Addition to other assets(3 14)-Purchase of property and equipment(631)(88)Net cash used in investing activities(3 073)(1 253)Cash flows from financing activities(3 073)(1 253)Cash payments on long-term debt(3 621)-Funchas drawn (paid) against line of credit57306Cash payments for interest on debt(461)(322)Proceeds from issuance of share capital25 0993Cash payments on financing activities-366Principal and interest payments on finance leases(42)(35)Net cash provided by financing activities17 8613 318Effect of exchange rate changes on cash and cash equivalents182148Net changes in cash and cash equivalents10 415(1 420)Cash and cash equivalents at beginning of period12482 668	Finance costs (income)	(1 035)	3 693
Cash receipt (payment) for income tax222(2)Share based payments expense593140Changes in trade receivables, inventories, other assets(1 109)(2 070)Changes in trade payables and accrued liabilities1 4061 045Net cash used in operating activities(4 555)(3 633)Cash flows from investing activities(2 128)(1 165)Additions to intangible assets(2 128)(1 165)Addition to other assets(314)-Purchase of property and equipment(631)(88)Net cash used in investing activities(3 073)(1 253)Cash flows from financing activities(3 073)(1 253)Cash payments on long-term debt(3 621)-Cash payments on long-term debt(3 621)-Funds drawn (paid) against line of credit57306Cash payments for interest on debt(461)(322)Proceeds from issuance of share capital25 0993Cash paydif or fees related to IPO(3 405)-Proceeds from issuance of convertible preferred shares-366Principal and interest payments on finance leases(42)(35)Net cash provided by financing activities17 8613 318Effect of exchange rate changes on cash and cash equivalents10 415(1 420)Cash and cash equivalents at beginning of period12482 668	Income tax expense (income)	(443)	(7)
Share based payments expense593140Changes in trade receivables, inventories, other assets(1 109)(2 070)Changes in trade payables and accrued liabilities1 4061 045Net cash used in operating activities(4 555)(3 633)Cash flows from investing activities(2 128)(1 165)Additions to intangible assets(2 128)(1 165)Addition to other assets(314)-Purchase of property and equipment(631)(88)Net cash used in investing activities(3 073)(1 253)Cash flows from financing activities(3 073)(1 253)Cash flows from financing activities-3 000Long-term deposit received from sub-lessee234-Cash payments on long-term debt(3 621)-Funds drawn (paid) against line of credit57306Cash payments for interest on debt(461)(322)Proceeds from issuance of share capital25 0993Cash paid for fees related to IPO(3 405)-Principal and interest payments on finance leases(42)(35)Net cash provided by financing activities17 8613 318Effect of exchange rate changes on cash and cash182148Quivalents10 415(1 420)Cash and cash equivalents at beginning of period12482 668	Impairment of intangible assets	62	74
Changes in trade receivables, inventories, other assets(1 109)(2 070)Changes in trade payables and accrued liabilities1 4061 045Net cash used in operating activities(4 555)(3 633)Cash flows from investing activities(4 555)(3 633)Additions to intangible assets(2 128)(1 165)Addition to other assets(314)-Purchase of property and equipment(631)(88)Net cash used in investing activities(3 073)(1 253)Cash flows from financing activities(3 073)(1 253)Proceeds from debt issuance-3 000Long-term deposit received from sub-lessee234-Cash payments on long-term debt(3 621)-Funds drawn (paid) against line of credit57306Cash payments for interest on debt(461)(322)Proceeds from issuance of share capital25 0993Cash paid for fees related to IPO(3 405)-Proceeds from issuance of convertible preferred shares-366Principal and interest payments on finance leases(42)(35)Net cash provided by financing activities17 8613 318Effect of exchange rate changes on cash and cash equivalents182148Net changes in cash and cash equivalents10 415(1 420)Cash and cash equivalents at beginning of period12482 668	Cash receipt (payment) for income tax	222	(2)
Changes in trade payables and accrued liabilities1 4061 045Net cash used in operating activities(4 555)(3 633)Cash flows from investing activities(2 128)(1 165)Additions to intangible assets(2 128)(1 165)Addition to other assets(314)-Purchase of property and equipment(631)(88)Net cash used in investing activities(3 073)(1 253)Cash flows from financing activities(3 073)(1 253)Cash flows from debt issuance-3 000Long-term deposit received from sub-lessee234-Cash payments on long-term debt(3 621)-Funds drawn (paid) against line of credit57306Cash payments for interest on debt(461)(322)Proceeds from issuance of share capital25 0993Cash paid for fees related to IPO(3 405)-Proceeds from issuance of convertible preferred shares-366Principal and interest payments on finance leases(42)(35)Net cash provided by financing activities17 8613 318Effect of exchange rate changes on cash and cash equivalents10 415(1 420)Cash and cash equivalents at beginning of period12482 668	Share based payments expense	593	140
Net cash used in operating activities(4 555)(3 633)Cash flows from investing activities(2 128)(1 165)Additions to intangible assets(314)-Purchase of property and equipment(631)(88)Net cash used in investing activities(3 073)(1 253)Cash flows from financing activities(3 073)(1 253)Cash flows from financing activities-3 000Long-term deposit received from sub-lessee234-Cash payments on long-term debt(3 621)-Funds drawn (paid) against line of credit57306Cash paid for fees related to IPO(3 405)-Proceeds from issuance of convertible preferred shares-366Principal and interest payments on finance leases(42)(35)Net cash provided by financing activities17 8613 318Effect of exchange rate changes on cash and cash equivalents10 415(1 420)Cash and cash equivalents at beginning of period1 2482 668	Changes in trade receivables, inventories, other assets	(1 109)	(2 070)
Cash flows from investing activitiesAdditions to intangible assets(2 128)(1 165)Addition to other assets(314)-Purchase of property and equipment(631)(88)Net cash used in investing activities(3 073)(1 253)Cash flows from financing activities(3 073)(1 253)Proceeds from debt issuance-3 000Long-term deposit received from sub-lessee234-Cash payments on long-term debt(3 621)-Funds drawn (paid) against line of credit57306Cash payments for interest on debt(461)(322)Proceeds from issuance of share capital25 0993Cash paid for fees related to IPO(3 405)-Proceeds from issuance of convertible preferred shares-366Principal and interest payments on finance leases(42)(35)Net cash provided by financing activities17 8613 318Effect of exchange rate changes on cash and cash equivalents10 415(1 420)Cash and cash equivalents10 415(1 420)Cash and cash equivalents10 415(1 420)	Changes in trade payables and accrued liabilities	1 406	1 045
Additions to intangible assets(2 128)(1 165)Addition to other assets(314)-Purchase of property and equipment(631)(88)Net cash used in investing activities(3 073)(1 253)Cash flows from financing activities(3 073)(1 253)Proceeds from debt issuance-3 000Long-term deposit received from sub-lessee234-Cash payments on long-term debt(3 621)-Funds drawn (paid) against line of credit57306Cash payments for interest on debt(461)(322)Proceeds from issuance of share capital25 0993Cash paid for fees related to IPO(3 405)-Proceeds from issuance of convertible preferred shares-366Principal and interest payments on finance leases(42)(35)Net cash provided by financing activities17 8613 318Effect of exchange rate changes on cash and cash equivalents10 415(1 420)Cash and cash equivalents10 415(1 420)Cash and cash equivalents at beginning of period1 2482 668	Net cash used in operating activities	(4 555)	(3 633)
Additions to intangible assets(2 128)(1 165)Addition to other assets(314)-Purchase of property and equipment(631)(88)Net cash used in investing activities(3 073)(1 253)Cash flows from financing activities(3 073)(1 253)Proceeds from debt issuance-3 000Long-term deposit received from sub-lessee234-Cash payments on long-term debt(3 621)-Funds drawn (paid) against line of credit57306Cash payments for interest on debt(461)(322)Proceeds from issuance of share capital25 0993Cash paid for fees related to IPO(3 405)-Proceeds from issuance of convertible preferred shares-366Principal and interest payments on finance leases(42)(35)Net cash provided by financing activities17 8613 318Effect of exchange rate changes on cash and cash equivalents10 415(1 420)Cash and cash equivalents10 415(1 420)Cash and cash equivalents at beginning of period1 2482 668	Cash flows from investing activities		
Addition to other assets(314)-Purchase of property and equipment(631)(88)Net cash used in investing activities(3 073)(1 253)Cash flows from financing activities-3 000Long-term deposit received from sub-lessee234-Cash payments on long-term debt(3 621)-Funds drawn (paid) against line of credit57306Cash payments for interest on debt(461)(322)Proceeds from issuance of share capital25 0993Cash paid for fees related to IPO(3 405)-Proceeds from issuance of convertible preferred shares-366Principal and interest payments on finance leases(42)(35)Net cash provided by financing activities17 8613 318Effect of exchange rate changes on cash and cash equivalents10 415(1 420)Cash and cash equivalents at beginning of period1 2482 668	C C	(2 128)	(1 165)
Purchase of property and equipment(631)(88)Net cash used in investing activities(3 073)(1 253)Cash flows from financing activities73 000Proceeds from debt issuance-3 000Long-term deposit received from sub-lessee234-Cash payments on long-term debt(3 621)-Funds drawn (paid) against line of credit57306Cash payments for interest on debt(461)(322)Proceeds from issuance of share capital25 0993Cash paid for fees related to IPO(3 405)-Proceeds from issuance of convertible preferred shares-366Principal and interest payments on finance leases(42)(35)Net cash provided by financing activities17 8613 318Effect of exchange rate changes on cash and cash equivalents10 415(1 420)Cash and cash equivalents at beginning of period1 2482 668	0		(1 105)
Net cash used in investing activities(3 073)(1 253)Cash flows from financing activitiesProceeds from debt issuance-3 000Long-term deposit received from sub-lessee234-Cash payments on long-term debt(3 621)-Funds drawn (paid) against line of credit57306Cash payments for interest on debt(461)(322)Proceeds from issuance of share capital25 0993Cash paid for fees related to IPO(3 405)-Proceeds from issuance of convertible preferred shares-366Principal and interest payments on finance leases(42)(35)Net cash provided by financing activities17 8613 318Effect of exchange rate changes on cash and cash equivalents10 415(1 420)Cash and cash equivalents at beginning of period1 2482 668			(88)
Cash flows from financing activitiesProceeds from debt issuance-3 000Long-term deposit received from sub-lessee234-Cash payments on long-term debt(3 621)-Funds drawn (paid) against line of credit57306Cash payments for interest on debt(461)(322)Proceeds from issuance of share capital25 0993Cash paid for fees related to IPO(3 405)-Proceeds from issuance of convertible preferred shares-366Principal and interest payments on finance leases(42)(35)Net cash provided by financing activities17 8613 318Effect of exchange rate changes on cash and cash equivalents182148Net changes in cash and cash equivalents10 415(1 420)Cash and cash equivalents at beginning of period1 2482 668			
Proceeds from debt issuance-3 000Long-term deposit received from sub-lessee234-Cash payments on long-term debt(3 621)-Funds drawn (paid) against line of credit57306Cash payments for interest on debt(461)(322)Proceeds from issuance of share capital25 0993Cash paid for fees related to IPO(3 405)-Proceeds from issuance of convertible preferred shares-366Principal and interest payments on finance leases(42)(35)Net cash provided by financing activities17 8613 318Effect of exchange rate changes on cash and cash equivalents182148Net changes in cash and cash equivalents at beginning of period1 2482 668			
Long-term deposit received from sub-lessee234Cash payments on long-term debt(3 621)Funds drawn (paid) against line of credit57Cash payments for interest on debt(461)Cash payments for interest on debt(461)Proceeds from issuance of share capital25 099Cash paid for fees related to IPO(3 405)Proceeds from issuance of convertible preferred shares-Strong and interest payments on finance leases(42)Net cash provided by financing activities17 861Effect of exchange rate changes on cash and cash equivalents182Net changes in cash and cash equivalents10 415Cash and cash equivalents at beginning of period1 2482 668	0		2 000
Cash payments on long-term debt(3 621)-Funds drawn (paid) against line of credit57306Cash payments for interest on debt(461)(322)Proceeds from issuance of share capital25 0993Cash paid for fees related to IPO(3 405)-Proceeds from issuance of convertible preferred shares-366Principal and interest payments on finance leases(42)(35)Net cash provided by financing activities17 8613 318Effect of exchange rate changes on cash and cash equivalents182148Net changes in cash and cash equivalents10 415(1 420)Cash and cash equivalents at beginning of period1 2482 668		-	3 000
Funds drawn (paid) against line of credit57306Cash payments for interest on debt(461)(322)Proceeds from issuance of share capital25 0993Cash paid for fees related to IPO(3 405)-Proceeds from issuance of convertible preferred shares-366Principal and interest payments on finance leases(42)(35)Net cash provided by financing activities17 8613 318Effect of exchange rate changes on cash and cash equivalents10 415(1 420)Cash and cash equivalents at beginning of period1 2482 668			-
Cash payments for interest on debt(461)(322)Proceeds from issuance of share capital25 0993Cash paid for fees related to IPO(3 405)-Proceeds from issuance of convertible preferred shares-366Principal and interest payments on finance leases(42)(35)Net cash provided by financing activities17 8613 318Effect of exchange rate changes on cash and cash equivalents182148Net changes in cash and cash equivalents10 415(1 420)Cash and cash equivalents at beginning of period1 2482 668			-
Proceeds from issuance of share capital25 0993Cash paid for fees related to IPO(3 405)-Proceeds from issuance of convertible preferred shares-366Principal and interest payments on finance leases(42)(35)Net cash provided by financing activities17 8613 318Effect of exchange rate changes on cash and cash equivalents182148Net changes in cash and cash equivalents10 415(1 420)Cash and cash equivalents at beginning of period1 2482 668		-	
Cash paid for fees related to IPO(3 405)-Proceeds from issuance of convertible preferred shares-366Principal and interest payments on finance leases(42)(35)Net cash provided by financing activities17 8613 318Effect of exchange rate changes on cash and cash equivalents182148Net changes in cash and cash equivalents10 415(1 420)Cash and cash equivalents at beginning of period1 2482 668			• •
Proceeds from issuance of convertible preferred shares-366Principal and interest payments on finance leases(42)(35)Net cash provided by financing activities17 8613 318Effect of exchange rate changes on cash and cash equivalents182148Net changes in cash and cash equivalents10 415(1 420)Cash and cash equivalents at beginning of period1 2482 668	·		3
Principal and interest payments on finance leases(42)(35)Net cash provided by financing activities17 8613 318Effect of exchange rate changes on cash and cash equivalents182148Net changes in cash and cash equivalents10 415(1 420)Cash and cash equivalents at beginning of period1 2482 668	•	(3 405)	
Net cash provided by financing activities17 8613 318Effect of exchange rate changes on cash and cash equivalents182148Net changes in cash and cash equivalents10 415(1 420)Cash and cash equivalents at beginning of period1 2482 668		-	
Effect of exchange rate changes on cash and cash equivalents182148Net changes in cash and cash equivalents10 415(1 420)Cash and cash equivalents at beginning of period1 2482 668			
equivalents182148Net changes in cash and cash equivalents10 415(1 420)Cash and cash equivalents at beginning of period1 2482 668	Net cash provided by financing activities	17 861	3 318
equivalents10 415(1 420)Cash and cash equivalents at beginning of period1 2482 668	Effect of exchange rate changes on cash and cash		
Cash and cash equivalents at beginning of period 1248 2 668	equivalents	182	148
Cash and cash equivalents at beginning of period 1248 2 668	Net changes in cash and cash equivalents	10 415	(1 420)
		\$ 11 663 \$	1 248

